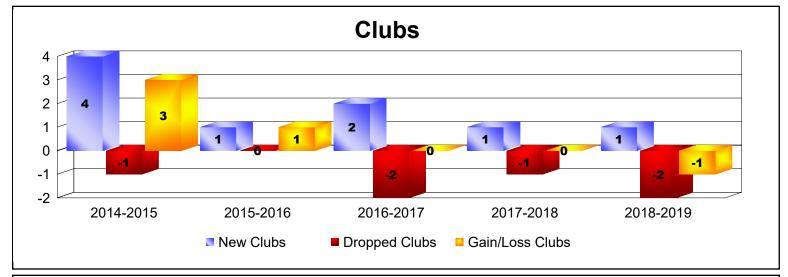
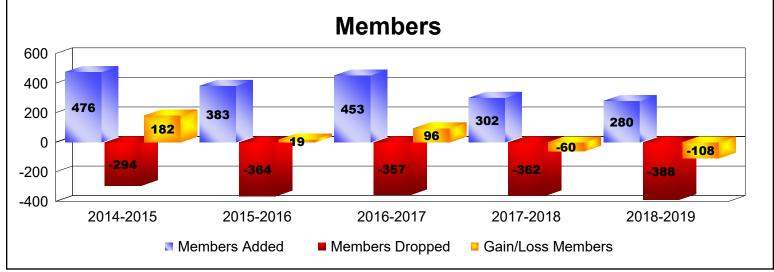
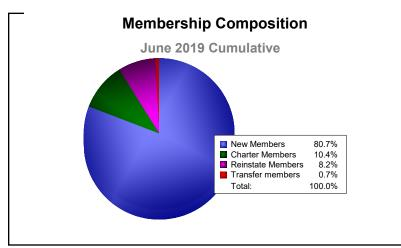
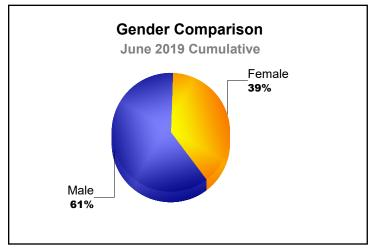
District 354 H As of June 2019 Cumulative

Year	New Clubs	Dropped Clubs	Gain/ Loss Clubs	New Members	Charter Members	Reinstate Members	Transfer Members	Total Member Added	Total Members Dropped	Gain/ Loss Members
2014-2015	4	-1	3	281	119	72	4	476	-294	182
2015-2016	1	0	1	346	32	5	0	383	-364	19
2016-2017	2	-2	0	378	62	11	2	453	-357	96
2017-2018	1	-1	0	261	30	11	0	302	-362	-60
2018-2019	1	-2	-1	226	29	23	2	280	-388	-108
Average	2	-1	1	298	54	24	2	379	-353	26









MBR0065 Page 1 of 1 10/23/2019 1:29:21PM